

KATflow 230

Portable Clamp-On Ultrasonic Flowmeter

POWERFUL. PRACTICAL. PORTABLE.

The KATflow 230 is easily portable but incorporates an advanced specification for situations which require comprehensive measurement features coupled with easy operation. The flowmeter has two measurement channels, which allow it to monitor two pipes simul-

taneously or to improve accuracy in non-ideal conditions. The KATflow 230 can also be supplied with a variety of options to meet the most diverse application requirements.



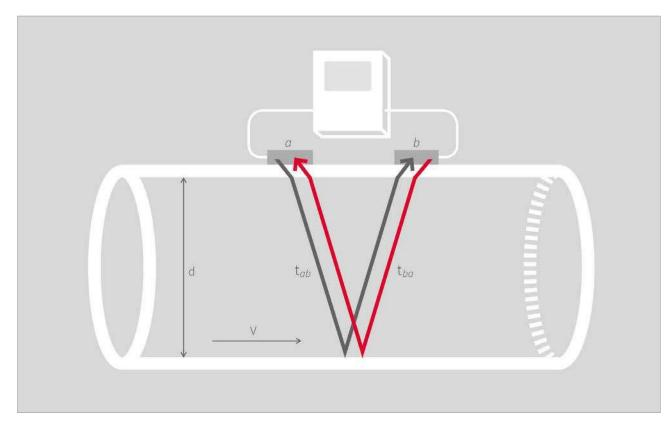
KatronicYour Solution Starts With Our Product

THE TECHNOLOGY BEHIND THE MEASUREMENT

The KATflow non-invasive flowmeters work on the transit time ultrasonic principle. This involves sending and receiving ultrasonic pulses from a pair of sensors and examining the time difference in the signal. Katronic uses clamp-on transducers that are mounted externally on the surface of the pipe and which generate pulses that pass through the pipe wall. The flowing liquid within causes time differences in the ultrasonic signals, which are then evaluated by the flowmeter to produce an accurate flow measurement.

The key principle of the method applied is that sound waves travelling with the flow will move faster than those travelling against it. The difference in the transit time of these signals is proportional to the flow velocity of the liquid and consequently the flow rate.

Since elements such as flow profile, type of liquid and pipe material will have an effect on the measurement, the flowmeter compensates for and adapts to changes in the medium in order to provide reliable results. The instruments can be used in a variety of locations, from measurements on submarines to installations on systems destined for use in space, and on process fluids as different as purified water in the pharmaceutical sector and toxic chemical effluent. The flowmeters will operate on various pipe materials and diameters over a range of 10 mm to 6,500 mm.



Sensors *a* and *b* work alternately to send and receive ultrasonic pulses. The sound waves *ab* travelling with the flow move faster than those travelling against it *ba*.











SPECIFICATION

- Pipe diameter range 10 mm to 6,500 mm
- Temperature range for sensors -30 °C to +250 °C (-22 °F to +482 °F)
- Robust IP 65 aluminium enclosure
- Selectable three-line LCD display and full keypad
- Battery life up to 24 hours with easily replaceable battery cartridge
- Measurement of two flows simultaneously

FEATURES

- Dual flow monitoring with *sum*, *average*, *difference* and *maximum* calculations
- PT100 inputs for heat quantity (thermal energy) measurement
- Process output options including current, open-collector, relay
- Large data logger and software for sampling and data transfer
- Stainless steel sensors, cable and connectors as standard

ACCESSORIES

- Available with crush-proof IP 67 transport case or lightweight soft case
- Expansion box for additional input or output configuration and special solutions
- Optional pipe wall thickness gauge
- Special waterproof solution available for harsh environmental conditions
- KATdata+ software for data evaluation

APPLICATIONS

- Heating, Ventilation and Air Conditioning (HVAC) measurements
- Large pipe measurement with two sensor pairs in 'X' configuration
- Temporary replacement of conventional in-line flowmeters
- Building surveys on large facilities
- Efficiency monitoring of heat exchangers



FLOWMETER

Performance

Measurement principle Ultrasonic transit-time difference

Flow velocity range 0.01 ... 25 m/s
Resolution 0.25 mm/s

Repeatability 0.15 % of measured value, ±0.015 m/s

Accuracy Volume flow:

 $\pm 1 \dots 3$ % of measured value depending on application ± 0.5 % of measured value with process calibration

Flow velocity (mean): ±0.5 % of measured value

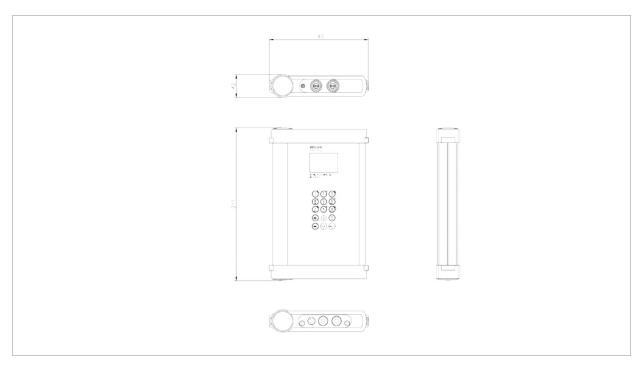
Turn down ratio 1/100 (equivalent to 0.25 ... 25 m/s)

Measurement rate 100 Hz (standard)

Response time 1 s

Damping of displayed value 0 ... 99 s (selectable by user)

Gaseous and solid content of liquid media < 10 % of volume



KATflow 230 (dimensions in mm)

General

Enclosure type Portable

Degree of protection IP 65 according to EN 60529 Operating temperature $-10 \dots +60 \,^{\circ}\text{C} (+14 \dots +140 \,^{\circ}\text{F})$

Housing material Extruded aluminium, AI MG Si 0.5, lids die-cast zinc alloy

GD-Zn AL 4 CU 1

Measurement channels 1 or 2

Calculation functions Average, difference, sum, maximum (dual-channel use only)

Power supply Internal rechargeable batteries: 8 x NiMH AA 2850 mAh

Power adapter: $100 \dots 240 \text{ V AC}$ input, 9 V DC output External battery pack: 12 V 105 Ah, 25 kg (optional)

Operating time Up to 24 h with fully charged internal batteries

Display LCD graphic display, 128 x 64 dots, backlit

Dimensions 266 (h) x 168 (w) x 37 (d) mm

Weight Approx. 2.0 kg

Power consumption < 5 W

Operating languages English, French, German, Dutch, Spanish, Italian,

Russian, Czech, Turkish, Romanian (others on request)

Communication

Type RS 232, USB cable (optional)

Transmitted data Measured and totalised value, parameter set and

configuration, logged data



KATflow 230 in crush-proof IP 67 transport case



KATflow 230 in operation

Storage capacity Approx. 30,000 measurements (each comprising up to

10 selectable measurement units), logger size 5 MB

Approx. 100,000 measurements (each comprising up to 10 selectable measurement units), logger size 16 MB

All measured and totalised values, parameter sets

KATdata+ software

Logged data

Functionality Download of measured values/parameter sets, graphical

presentation, list format, export to third party software,

online transfer of measured data

Operating systems Windows 8, 7, Vista, XP, NT, 2000

Linux

Quantity and units of measurement

Volumetric flow rate m³/h, m³/min, m³/s, l/h, l/min, l/s

USgal/h (US gallons per hour), USgal/min, USgal/s

bbl/d (barrels per day), bbl/h, bbl/min

Flow velocity m/s, ft/s, inch/s Mass flow rate g/s, t/h, kg/h, kg/min Volume m³, l, gal (US gallons), bbl

Mass g, kg, t

Heat flow W, kW, MW (with heat quantity measurement option)
Heat quantity J, kJ, kW/h (with heat quantity measurement option)

Temperature °C (with heat quantity measurement option)

Process inputs (galvanically isolated)

Temperature PT100 (clamp-on sensors), three- or four-wire circuit,

measurement range: -30 ... +250 °C (-22 ... +482 °F),

resolution: 0.1 K, accuracy: ±0.2 K (two or four inputs available)

Process outputs* (galvanically isolated

Current $0/4 \dots 20 \text{ mA active } (R_{Load} < 500 \Omega), 16 \text{ bit resolution,}$

U = 30 V, accuracy: 0.1 %

Digital open-collector Value: 0.01 ... 1000/unit, width: 1 ... 990 ms,

 $U = 24 \text{ V}, I_{\text{max}} = 4 \text{ mA}$

Digital relay Form A SPST (NO), U = 48 V, $I_{max} = 250 \text{ mA}$

^{*} Further process outputs available on application.

TRANSDUCERS

Dimensions of sensor heads

Material of sensor heads

Material of cable conduits

Temperature range

Degree of protection

Standard cable lengths

Pipe diameter range 50 ... 3,000 mm for type K1N/E

50 ... 6,500 mm for type K1L

60 (h) x 30 (w) x 34 (d) mm

Stainless steel

Type K1L:

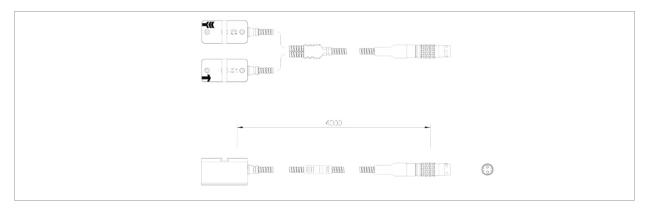
Type K1N/E: Stainless steel

Type K1L: -30 ... +80 °C (-22 ... +176 °F) Type K1N: -30 ... +130 °C (-22 ... +266 °F) Type K1E: -30 ... +250 °C (-22 ... +482 °F)

(for short periods up to +300 °C (+572°F))

IP 66 according to EN 60529 (IP 67 and IP 68 on request)

Type K1L: 5.0 m Type K1N/E: 4.0 m



K1N/E transducers



K1L transducers



K1N/E transducers with ODU/LEMO connector

K4L, K4N, K4E

Pipe diameter range 10 ... 250 mm for type K4N/E

 $10 \dots 250 \text{ mm for type K4L}$ Dimensions of sensor heads $43 \text{ (h)} \times 18 \text{ (w)} \times 22 \text{ (d)} \text{ mm}$

Material of sensor headsStainless steelMaterial of cable conduitsType K4L: PVC

Type K4N/E: Stainless steel

Temperature range Type K4L: -30 ... +80 °C (-22 ... +176 °F)

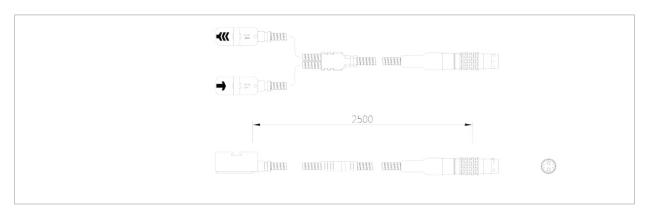
Type K4N: -30 ... +130 °C (-22 ... +266 °F) Type K4E: -30 ... +250 °C (-22 ... +482 °F) (for short periods up to +300 °C (+572 °F))

Degree of protection IP 66 according to EN 60529 (IP 67 and IP 68 on request)

Type K4L: 5.0 m Type K4N/E: 2.5 m

Images

Standard cable lengths



K4N/E transducers



K4L transducers



K4N/E transducers with ODU/LEMO connector

TRANSDUCER MOUNTING ACCESSORIES

General

Diameter range and mounting types

Clamping set (metal strap with screw),

stainless steel: DN 10 ... 40

Clips and chains, chain length 1 m,

stainless steel: DN 15 ... 310

Clips and chains, chain length 2 m, stainless steel: DN 25 ... 600

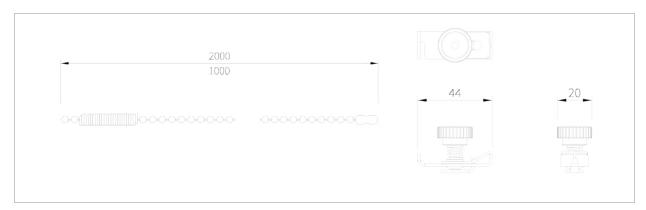
Clips and chains, chain length 4 m (2 x 2 m),

stainless steel: DN 25 ... 1,200

Textile tension straps, up to 15 m in length:

DN 1,000 ... 3,000 (6,500)

Images



Mounting clip and chains for use with portable flowmeter



Mounting clip



Transducers mounted using chains and clips

Genera

Diameter range and mounting types Mounting fixture, rail and magnets (for type K4):

DN 10 ... 250

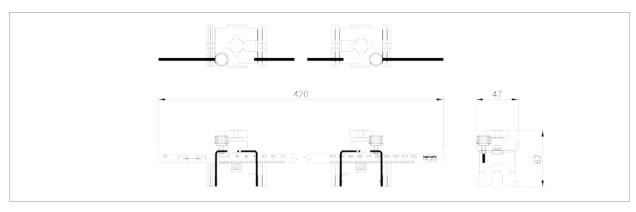
Mounting fixture, rail and magnets (for type K1):

DN 50 ... 3,000

Mounting fixture for flexible hoses Custom made mounting bracket, stainless steel

(available on request)

Images



Mounting fixture, rail and magnets



Mounting fixture, rail and magnets



Example of mounting fixture for flexible hoses

PT100 CLAMP-ON SENSORS

Genera

Type PT100 (clamp-on sensors)

Measurement range -30 ... +250 °C (-22 ... +482 °F)

Circuits 4-wire

Accuracy T $\pm (0.15 \,^{\circ}\text{C} + 2 \times 10^{-3} \times \text{T} \, [^{\circ}\text{C}])$, class A

Accuracy ΔT $\leq 0.1 \text{ K} (3 \text{ K} < \Delta T < 6 \text{ K}) \text{ corresponding to EN 1434-1}$

50 s

Response time

Dimensions of sensor heads $20 \text{ (h)} \times 15 \text{ (w)} \times 15 \text{ (d)} \text{ mm}$

Material of sensor headsAluminiumMaterial of cable jacketPTFE

Cable length 3.0 m

Images



PT100 transducer



PT100 transducer fixed to pipe



KATflow 230 with PT100 transducer

www.katronic.co.uk

WALL THICKNESS GAUGES (OPTIONAL)

Wall thickness gauge NT


Temperature range -20 ... +100 °C (-4 ... +212 °F)

Measuring range1.0 ... 200 mmResolution0.01 mmLinearity0.1 mmCable length1.5 m

Wall thickness gauge HT

Temperature range 0 ... +500 °C (+32 ... +932 °F)

Measuring range1.0 ... 200 mmResolution0.01 mmLinearity0.1 mmCable length1.5 m



Wall thickness gauge NT



Wall thickness gauge NT in use



Wall thickness gauge HT in use

TRANSPORT ACCESSORIES

Crush-proof transport case

Dimensions (external) 190 (h) x 480 (w) x 385 (d) mm

Weight (empty) 3.71 kg

Degree of protection IP 67 according to EN 60529
Outside material Polypropylene/resin compound
Inside material High-density polyurethane foam

Soft transport case

Dimensions (external) 175 (h) x 450 (w) x 320 (d) mm

Weight (empty) 750 g

Degree of protection No IP rating

Outside material Nylon Inside material Nylon



Crush-proof IP 67 transport case



KATflow 230 soft transport case

FLOWMETER AND ACCESSORIES

L/E 020	17.4	T(I 000			DC 000
KF 230				interfac	ce RS 232, operating instructions
		nfiguration			
	0	Basic unit			
	1				sport case IP 67, power adapter/battery charging unit, measuring tape
	2	With soft o	case, _l	power a	adapter/battery charging unit, measuring tape
		Number o	of mea	asurem	nent channels
		1 1 meas	surem	nent cha	iannel
		2 2 meas	surem	nent ch	nannels
		Intern	al cod	de	
		03 Int			
		Po	ower a	adapte	er
		0		hout	
		1	UK		
		2	US		
		3	Eur	ope	
		4		stralia	
		Z		.,	olease specify)
					fprotection
			1		(standard)
			2		(transport case with external transducer connections)
			Ζ		ial (please specify)
					ess inputs/outputs (select a maximum of 4 slots)
				Ν	Without
				С	Current output, 0/4 20 mA, active (source)
				D	Digital output, Open-Collector (pulse)
				R	Digital output, relay
				AA	2 x PT100 input for 1-channel heat quantity measurement (select HQM function no. 1) ¹⁾
				AAAA	
				Ζ	Special (please specify)
					Internal data logger
					0 Without
					1 30,000 measurements, KATdata+ download software, RS 232 cable 2 30,000 measurements, KATdata+ download software, USB cable
					 100,000 measurements, KATdata+ download software, RS 232 cable 100,000 measurements, KATdata+ download software, USB cable
					Wall thickness measurement
					0 Without
					2 Wall thickness gauge NT
					3 Wall thickness gauge HT
					Heat quantity measurement (HQM) ¹⁾
					0 Without
					1 With HQM incl. 2 x PT100 sensors
					2 With HQM incl. 4 x PT100 sensors
					Sound velocity output (SVO) ²⁾
					0 Without
					1 With SVO
					Optional items
					Without (leave space blank)
					BA Spare battery set and external battery charging unit
					BP External battery pack for long-term power supply
					Z Special (please specify)

KF 230 - 1 -1 - 03 - 1 - 1 - C - 2 - 1 - 0 - 0 / (example configuration)

The configuration is customised by choosing from the above-listed options and is expressed by the resulting code at the bottom of the table.

- $1) \quad \text{For contactless measurement of thermal energy consumption (for one or two circuits)}.$
- 2) For contactless product recognition and interface detection.

TRANSDUCERS AND ACCESSORIES

K1	Transducer pair, pipe diameter range 50 3,000 mm						
K4	Transducer pair, pipe diameter range 10 250 mm						
Z	Special (please consult factory)						
	Temperature range						
	L Process temperature -30 +80 °C, including acoustic coupling paste (for use with connection type PJ)						
	N Process temperature -30 +130 °C, including acoustic coupling paste						
	E Process temperature -30 +250 °C, including acoustic coupling paste						
	Special (please consult factory) Internal code 1 Internal code						
							Degree of protection
		1 IP 66 (standard)					
	2 IP 67 (please consult factory)						
	3 IP 68 (please consult factory)						
	Z Special (please specify)						
	Transducer mounting accessories						
	00 Without						
	30 Clamping set DN 10 40 40 Clips and chains DN 15 310						
	50 Clips and chains DN 25 600						
	60 Clips and chains DN 25 1,200						
	70 Textile tension straps DN 1,000 6,500						
	80 Mounting fixture, rail and magnets DN 10 250 (optional for transducer type K4)						
	90 Mounting fixture, rail and magnets DN 50 3,000 (optional for transducer type K1)						
	Z Special (please consult factory)						
	Transducer connection						
	P ODU/LEMO transducer plug						
	PJ ODU/LEMO transducer plug with junction box (for transducer type L)						
	Extension cables						
	E000 Without						
	E005 With extension cable, 5 m length						
	E010 With extension cable, 10 m length						
	E With extension cable (specify length in m)						
	Z Special (please specify)						
	Optional items						
	Without (leave space blank)						
	CA 5-point calibration with certificate						

K1 N - 1 - 1 - 50 - P E000 / (example configuration)

The configuration is customised by choosing from the above-listed options and is expressed by the resulting code at the bottom of the table.