CONTROLLER

MODEL LC-1

The combination of any two Harwil liquid level switches and an electronic control module mounted in a weather-resistant box provide a ready-to-go system for the automatic filling or emptying of tanks or vessels.

System is composed of:

Electronic Latching/Unlatching Control Module

Special electronic module design eliminates false starts due to turbulent wave action.

NEMA 4/IP 66 weather resistant box with two standard $1\!\!/\!\!2''$ seal tight flexible conduit fittings.

A secondary 10A SPDT relay output is also provided.

Color coded w/ ring and labeled terminal strip.

120 or 240VAC 50/60 Hz models available.

30A DPST motor contactor output for driving $1\frac{1}{2}$ (120VAC)/3 hp (240VAC) pumps.



Models for clean or contaminated fluids such as water, sea water, sewage, thin slurries, contaminated ground water, etc.

Models for strong acids, bases, hydrocarbons, alcohols, inorganic compounds, ketones, esters or ethers.

Each system is provided with a complete, descriptive parts list and an installation and wiring diagram for both level switches and control module.

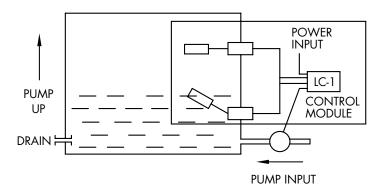
Maintenance and check out requires only a standard multimeter.

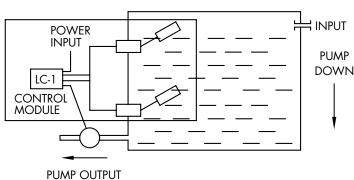
LC-1 Control Module is delivered pre-wired and is ready to hook-up to control your liquid level.

Upper and lower level switches comprising any two of the following Harwil models:

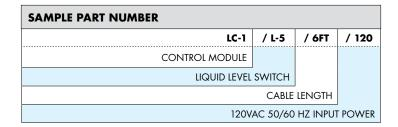
L-5	L-21
LD-5	L-30
L-8	L-40







Phone: (805) 988-6800 Fax: (805) 988-6804 Email: harwil@harwil.com



ELECTRONIC LATCHING CONTROL MODULE SPECIFICATIONS:

Operating Voltage (Input) Voltage: 120 or 240VAC Tolerance: ±15% Frequency: 50/60 Hz

OUTPUT

Electromechanical relay

Form: Single pole double throw, isolated Rating: 10A resistive at 240VAC

PROTECTION

Transient Protected

Dielectric Breakdown: 1500 volts RMS minimum between input, output and probe.

ENVIRONMENT

Operating Temperatures: -20°C to +55°C Storage Temperatures: -20°C to +55°C

Coating: Printed circuit board is conformal coated to

resist moisture and corrosion.

MOTOR CONTACTOR SPECIFICATIONS

OPERATING COIL

120VAC or 208-240VAC 50/60 HZ

Inrush: 31 VA Continuous use: 7 VA

Pickup: 90VAC (120VAC Coil) 170VAC (208-240 VA Coil)

MODEL LC-1

Coil Insulation: Class B

Coil Connections: Double Male ¼" quick connect

Maximum Ambient Temperature: 155°F

OUTPUT POWER CONTACTS

Type: DPST - Normally Open Contact rating per pole: Terminal Strip - 812 Series Electrical Rating

Rated voltage - 1600 Volts RMS

Current rating - 30A

Wire Size

Will accommodate lugs for wire sizes AWG #14 to 12

Hardware

Screws and terminals - brass, nickel plated

Solder terminals - brass, hot-tinned

Molded Material G.P. Phenolic (94V-0).

Complete operating instructions, mechanical and electrical installation drawing and a numbered parts list is supplied with each unit.

HOW TO ORDER:

Four items are required to order a complete control system:

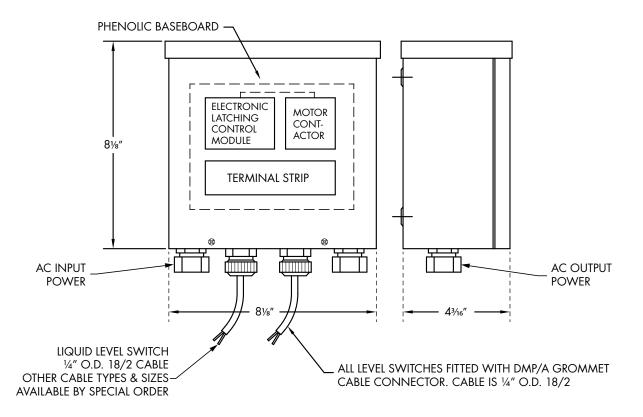
Basic Model Number: LC-1

 Level Switch Model Number: Choose from 6 standard models.

3. Length of cable in feet between control module

and liquid level switches.
Standard cable is ¼" O.D. SVJ
18-2/90°C UL listed. Note: if
customer is to supply cable,
enter "O"

4. Operating Voltage.



- Installation drawing and a numbered parts list is supplied with each unit.
- Special one-day delivery is available.