

Series 33X

Piezoresistive pressure transmitters with maximum accuracy of 0,01 %FS

Features

- · Maximum accuracy/precision down to 0,01 %FS
- · RS485 interface can be combined with analog interface
- Analog interface rangeable by RS485 interface (turn-down)
- · Modbus RTU protocol for process values and configuration
- · Highest long-term stability



- · Insulated and encapsulated piezoresistive pressure sensor
- High-quality pressure transducers and tried-and-tested mathematical compensation

Typical applications

- · Laboratory use
- · Test benches
- · Gauge standard
- Precision measurements
- · Industrial applications

Accuracy

± 0,05 %FS

Total error band

±0,1 %FS @ -10...80 °C

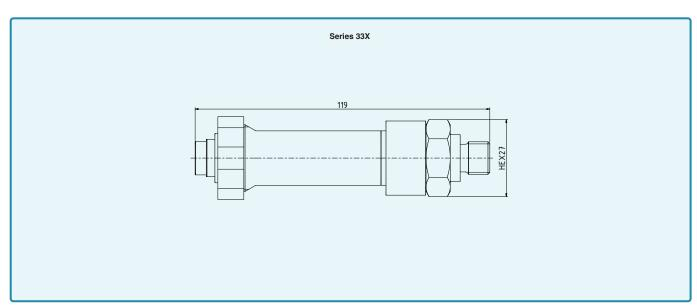
Pressure ranges

0...0,3 to 0...1000 bar











Standard pressure ranges

Relative pressure		Proof pressure
PR		
00,3	-0,30,3	3
01	-11	S
03	-13	9
06 -16		18
010	010 -110	
016	016 -116	
030 -130		90
bar	bar	
Reference ambient	Based on reference pressure	

Absolute pressure	Absolute pressure	Proof pressure
PAA	PA	
0,81,2		3
01	01	3
03	03	9
06	06	18
010	010	30
016	016	48
030	030	90
060	060	180
0100	0100	300
0300	0300	600
0700	0700	1100
01000	01000	1100
bar abs.	bar	bar
Reference pressure at 0 bar abs. (vacuum)	Reference pressure at 1 bar abs.	Based on reference pressure

All intermediate ranges for the analog interface can be ranged (turn-down) from the standard ranges without surcharge. Smallest range: 0,1 bar. Negative and further +/- ranges also possible. Optionally: adjust directly to intermediate ranges

Performance

Pressure

Digital nonlinearity	≤ ± 0,02 %FS	Best fitted straight line (BFSL)	
Accuracy @ RT (2025 °C)	≤ ± 0,05 %FS	Nonlinearity (best fitted straight line BFSL), pressure hysteresis, non-repeatability, zero point deviation and amplification deviation	
Total error band (1040 °C)	≤ ± 0,05 %FS	Max. deviation within the compensated pressure and temperature range	
Total error band (-1080 °C)	≤±0,1 %FS	Max. deviation within the compensated pressure and temperature range Experience shows that, outside the compensated temperature range, the total error band in the ambient temperature range is expanded by 0,1 %FS	
Composited tempositive venue	1040 °C	Extended room temperature range RT	
Compensated temperature range	-1080 °C	Other, optional temperature ranges within -40125 °C possible	
Analog interface additional deviation	≤ ± 0,05 %FS	Based on accuracy @ RT and the total error band	
	Typ. ± 0,05 %FS	Day year under reference conditions, yearly recallibration recommended	
Long-term stability	Max. ± 0,10 %FS	Per year under reference conditions, yearly recalibration recommended	
Position dependency	≤±2 mbar	Calibrated in vertical installation position with pressure connection facing downwards	
Resolution	0,0005 %FS	Digital	
Signal stability	0,0025 %FS	Digital noise-free	
Internal measurement rate	≥ 1800 Hz	For version «3-wire + digital (010 V. 05 V)» > 6000 Hz	
Pressure range reserve	±10 %	Outside the pressure range reserve, +Inf/-Inf is displayed. If there is an error in the device, NaN is displayed	
Vacuum resistance	For operating pressures ≤ 0,1 bar abs., a vacuum-optimised version is recommended		
Note	For pressure ranges < 1 bar, all data apply with reference to a full-range signal (FS) of 1 bar		



Temperature

Accuracy	≤±2°C	The temperature is measured on the pressure sensor (silicon chip) that
Resolution	≤ 0,01 °C	sits behind the metallic separating diaphragm
Internal measurement rate	> 10 Hz	The values are valid within the compensated temperature range

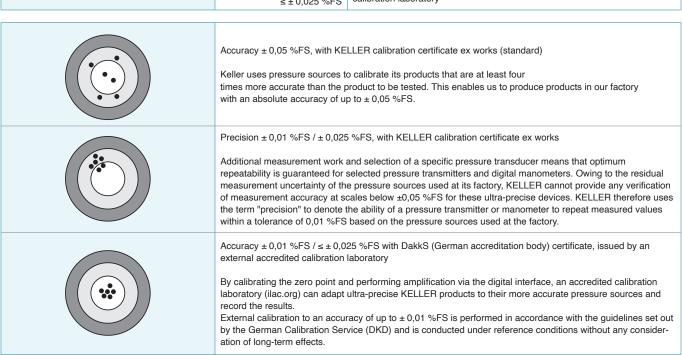
Increased Precision / Accuracy (optional)

If customers choose, KELLER can achieve the highest degree of reproducibility (precision) for certain products by increasing the amount of measurement work it undertakes and selecting corresponding pressure transducers. In addition, some products can be adjusted to their higher accuracy pressure sources by an accredited calibration laboratory. The specifications for increased precision only refer to the digital interface RS485. See the more comprehensive descriptions below for more details.

Limitations:

- · Only for absolute pressure PAA / PA
- Only for standard pressure ranges ≥10 bar
- · Analog output 4...20 mA excluded

Draginian (40, 40,90)	≤ ± 0,01 %FS	With KELLER calibration certificate ex works	
Precision (1040 °C)	≤ ± 0,025 %FS	With RELLEN Campration certificate ex works	
Accuracy @ PT	≤ ± 0,01 %FS	With DakkS (German accreditation body) certificate issued by external calibration laboratory	
Accuracy @ RT	≤ ± 0,025 %FS		





Electrical data

Connectivity	Digital	2-wire + digital	3-wire + digital		
Analog interface		420 mA	010 V	05 V	0,12,5 V
Digital interface	RS485	RS485	RS485	RS485	RS485
Power supply	3,232 VDC	832 VDC	1332 VDC	832 VDC	3,232 VDC
Power consumption (without communication)	< 8 mA	3,522,5 mA	< 8 mA	< 8 mA	< 8 mA
RS485 voltage insulation	± 32 VDC	± 18 VDC	± 32 VDC ± 32 VDC ± 32 VDC		
Note	Disturbance of the 420 mA signal occurs during communication via the digital interface 3-wire types are suitable for simultaneous operation of the analog and digital interface				

Start-up time (power supply ON)		< 250 ms
	Overvoltage protection and reverse polarity	± 32 VDC
	GND case insulation	> 10 MΩ @ 300 VDC

Analog interface

Load resistance	< (U - 8 V)/25 mA	2-wire
	> 5 kΩ	3-wire
Limiting frequency	≥ 300 Hz	2-wire
	≥ 300 円2	3-wire (0,12,5 V)
	≥ 1000 Hz 3-wire (010 V, 05 V)	
Note	Filter properties can be adjusted by the customer	

Digital interface

Туре	RS485	Half-duplex		
Communication protocols	Modbus RTU			
	KELLER bus protocol	Proprietary		
Identification	Class.Group: 5.24	Standard settings:		
Unit of pressure	Bar	bus address 1, baud rate 9600 bit/s		
Unit of temperature	°C	baud rate 9600 bit/s		
Data type	Float32 and Int32	Other default settings		
Baud rates	9600 and 115'200 bit/s	available on request. Can be reconfigured via software by		
Lines	up to 1,2 km	the customer later		

Electrical connection

Licotribul Controlleri				
	Binder series 723	DIN EN 61076-2-106, 5-pin		
Dhuatana	M12 x 1	DIN EN 61076-2-101, A-coded, 5-pin		
Plug type	Souriau series 8525	MIL-STD-1669		
	GSP (without RS485)	EN 175301-803-A (DIN 43650)		
Cable	ø 5,8 mm, PE sheath	5-wire, cable gland		
Standard cable lengths	2 m, 5 m	Others on request		

Electromagnetic compatibility

CE-conformity as per 2014/30/EU (EMC)	EN 61326-1/EN 61326-2-3/EN 61000-6-1/EN 61000-6-2/EN 61000-6-3/EN 61000-6-4
---------------------------------------	---



Mechanical data

Materials in contact with media

Pressure connection	Stainless steel AISI 316L		Othors on request	
Pressure transducer separating diaphragm	Stainless steel AISI 316L		Others on request	
Pressure transducer seal (internal)	FKM	For media temperatures <-20 °C		
		FVMQ (70 Shore, -60175 °C) is used	Others on request	
Pressure connection seal (external)	FKM (75 Shore, -20200 °C)	Optional: EPDM (-40150 °C)	·	

Other materials

Pressure transducer oil filling	Silicone oil	Others on request
---------------------------------	--------------	-------------------

Further details

Pressure connection	A wide range of pressure connections are available	See dimensions and options
Weight (excluding cable)	Between 130 g and 250 g	Depends on version

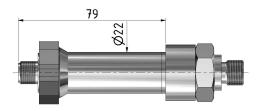
Ambient conditions

Media temperature range	-20125 °C	Optionally: -40125 °C				
Ambient temperature range	-2085 °C	Optionally: -4085 °C	Icing not permitted			
Storage temperature range	-2085 °C	Optional: -4085 °C				
	IP67	Binder series 723				
	1P65 (3SP EN175301-803-A		For relative pressure, use a cable with integrated capillary			
Distriction	IP65	Souriau series 8525	og.atou oupa.,			
Protection	IP67 M12 x 1		For relative pressure IP54			
	IP67 Cable gland		For relative pressure, a cable with integrated capillary is used			
Notes	 Degrees of protection are valid with the corresponding mating plug. The design implementation of the ventilation for relative pressure versions can be found in the respective technical drawing. 					
Vibration resistance	10 g, 102000 Hz, ±10 mm	IEC 60068-2-6				
Shock endurance	50 g, 11 ms	IEC 60068-2-27				
Pressure endurance @ RT (2025 °C)	> 10 million pressure cycles		For pressures < 600 bar only			
Notes	For ultra-dynamic applications, the fully welded 23SX series without movable interior parts is recommended					

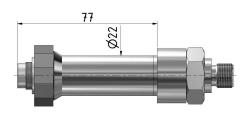


Series 33X – Dimensions and options

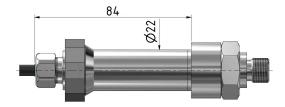
Electrical connections

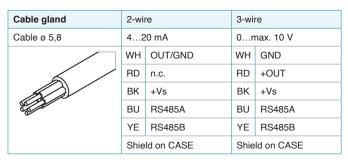


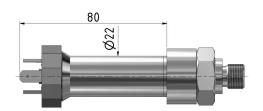
M12	2-wire		3-wire		
M12 × 1	42	420 mA		0max. 10 V	
	1	OUT/GND	1	GND	
((a) (a) (b) (a) (a) (a) (a) (a) (a) (a) (a) (a) (a	2	n.c.	2	+OUT	
	3	+Vs	3	+Vs	
	4	RS485A	4	RS485A	
	5	RS485B	5	RS485B	



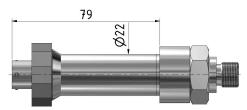
Binder series 723	2-wire		3-wire		
M16 × 0,75	42	420 mA		0max. 10 V	
	1	OUT/GND	1	GND	
(O O 2) 5O O O 1	2	n.c.	2	+OUT	
	3	+Vs	3	+Vs	
	4	RS485A	4	RS485A	
	5	RS485B	5	RS485B	







GSP EN 175301-803-A	2-wire		3-wire	
□ 18	420 mA		0max. 10 V	
	1	OUT/GND	1	GND
	2	n.c.	2	+OUT
	3	+Vs	3	+Vs
	Ť	CASE	Ŧ	CASE

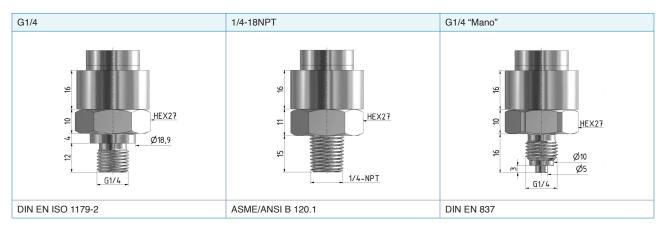


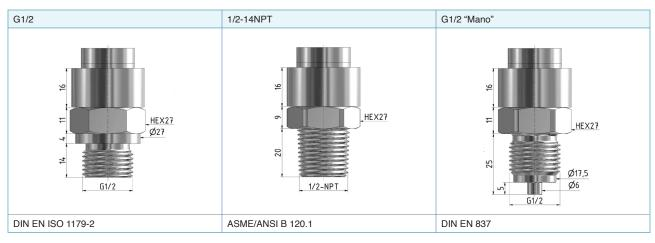
Souriau series 8525	2-wire		3-wire	
	420 mA		0max. 10 V	
	С	OUT/GND	С	GND
	В	n.c.	В	+OUT
FO OB	Α	+Vs	Α	+Vs
EO OC	D	RS485A	D	RS485A
	F	RS485B	F	RS485B
	Shield on CASE		Shield on CASE	

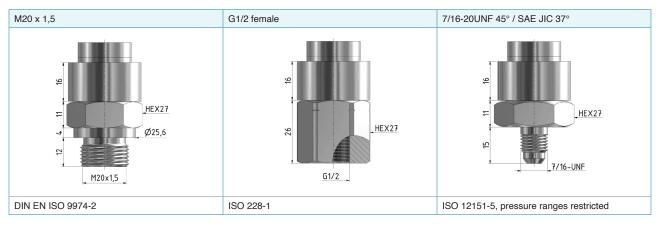


Series 33X – Dimensions and options

Available pressure connections







Other pressure connections available on request.



Series 33X - Dimensions and options

Other customer-specific options

- · Other compensated pressure ranges
- Other compensated temperature ranges within -40...125 °C
- · Other electrical connections
- Other pressure connections
- Parts that come into contact with media made from Hastelloy C-276, Iconel 718 or titanium
- · O-rings made of other materials
- · Other oil filling types for pressure transducers: e.g. special oils for oxygen applications
- Vacuum-optimised version for operating pressures ≤ 0,1 bar abs.
- Integration of application-specific calculations
- · Modifications to customer-specific applications

Examples of similar products

- Series PD-33X: Differential pressure transmitters with a very high level of accuracy
- · Series 33Xc: Pressure transmitters with maximum accuracy of up to 0,01 %FS and CANopen interface
- Series 35X: Pressure transmitters with front-flush metal diaphragm and very high level of accuracy
- Series 23SX: Pressure transmitters with fully welded design and no internal seals
- · OEM series: Pressure transducers with electronics (e.g. series 10LX or 20SX with thread) for integration in one's own systems



Series 33X - Software, scope of delivery and accessories

Modbus interface

The X-line products have a digital interface (RS485 half-duplex), which supports the MODBUS RTU and KELLER bus protocols. Details of the communication protocols can be found at www.keller-druck.com. Documentation, a Dynamic Link Library (DLL) and various programming examples are available for integrating the communication protocol into your own software.

Interface converters

The connection to a computer is established via an RS485-USB interface converter To ensure smooth operation, we recommend the K-114 with the corresponding mating plug, robust driver module, fast RX/TX switching and connectable bias and terminating resistors.

"CCS30" software

The licence-free software CCS30 is used to carry out configurations and record measured values.

Measurement collection

- · Live visualisation
- · Adjustable measuring and storage interval
- Export function
- · Parallel recording in bus operation
- Up to 100 measured values per second

Configuration

- Call up of information (pressure and temperature range, software version, serial number etc.)
- Readjustment of zero point and amplification
- Rescaling of analog output (unit, pressure range)
- · Adjustment of low-pass filter
- · Selection of instrument address and baud rate

Scope of delivery

KELLER test report	Mating plug to Binder 723	Female connector to DIN43650

Accessories

